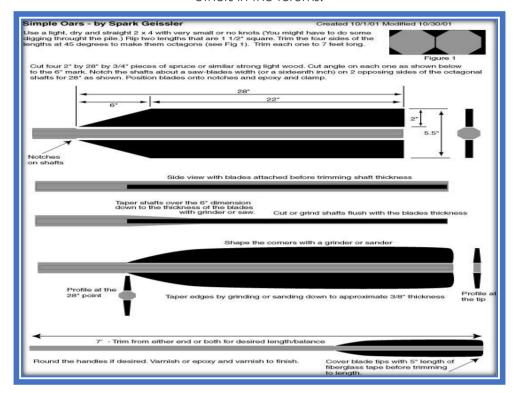
MAKE YOUR OWN OARS


These plans are provided free for all to use and distribute and are not for sale. They were created as my thanks to Jacques Mertens of Boatbuildercentral.com and all builders who take the time to post and help others in the forums.







MAKE YOUR OWN OARS









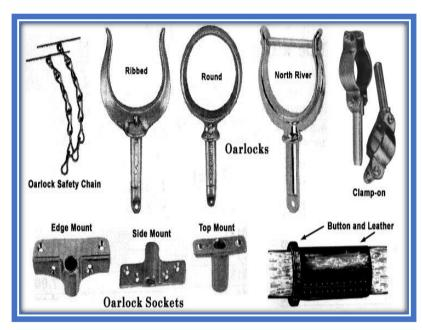


MAKE YOUR OWN OARS





Oar Hardware Considerations



There are 4 types of oar locks - ribbed, round, north river and clamped. Ribbed and round will require oarlock safety chains, so you don't drop them into the water. They will also need oar buttons to keep them in position and leathers to protect them from wear.

The North River type keep the oarlock in position and the oar perpendicular to the water. The advantage of the clamp-on oarlock is that they are moveable until you can find a position that is comfortable for you. They also keep the oarlock in position and the oar perpendicular to the water.

There are 3 basic types of oarlock sockets - edge mount, side mount and top mount. For most of the Bateau boats, you'll probably use the edge mount or side mount. The edge mount may provide more horizontal sheer strength as it is screwed from the top and sides.

All of these parts also usually come in stainless, bronze, brass, or zinc-coated.

Copyright 2016 TwoMorrow Holdings LLC